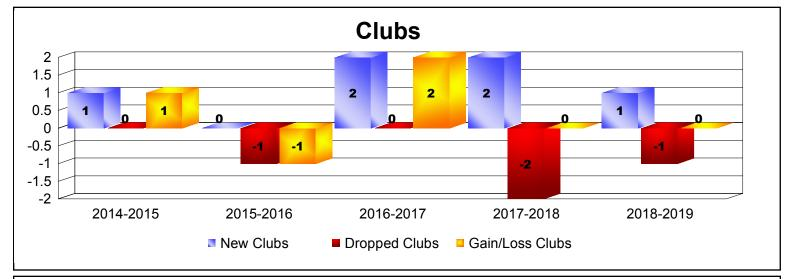
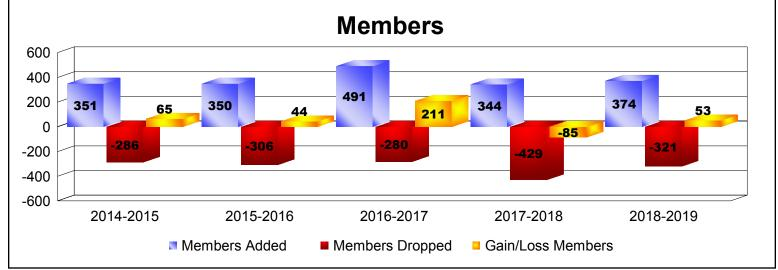
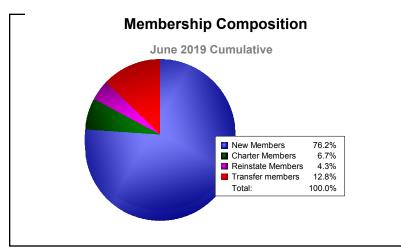
District 2 S5

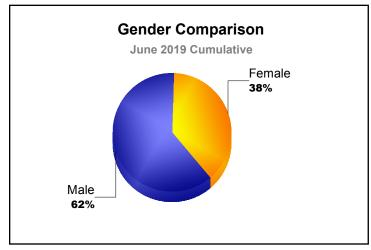
As of June 2019 Cumulative

Year	New Clubs	Dropped Clubs	Gain/ Loss Clubs	New Members	Charter Members	Reinstate Members	Transfer Members	Total Member Added	Total Members Dropped	Gain/ Loss Members
2014-2015	1	0	1	301	28	11	11	351	-286	65
2015-2016	0	-1	-1	315	12	8	15	350	-306	44
2016-2017	2	0	2	422	50	9	10	491	-280	211
2017-2018	2	-2	0	280	48	4	12	344	-429	-85
2018-2019	1	-1	0	285	25	16	48	374	-321	53
Average	1	-1	0	321	33	10	19	382	-324	58









MBR0065 Page 1 of 1 10/3/2019 3:06:39PM